SARTURIUS

Product Datasheet



Laboratory Balances



Benefits

- PC-Direct Feature
- Automatic Internal Adjustment
- Top Performance
- Intuitive Operation
- Ergonomic Draft Shield

Product Information

The Sartorius Quintix® sets new benchmarks in every aspect for standard lab balances. A number of features make Your workflow much more efficient, such as fully automatic internal adjustment, direct data transfer, ergonomic style and, above all, the entirely new touchscreen user interface with built-in application programs.

The self-explanatory icons and plain-text prompts on the large touchscreen show you all the information you need to know for the procedure – no more, no less.

Technical Specifications

Sartorius AC adaptor module	YEPS01-15VOW with interchangeable country-specific plug-in AC adaptors
Primary	100 – 240 V~, –10% +10%, 50 – 60 Hz, 0.2 A
Secondary	15 V DC, ± 5%, 530 mA (max.) 8 Watt (max.): 0 to +40 °C and 15 V DC, ± 5%, 330 mA (max.) 5 Watt (max.): 0 to +50 °C
Other data	protection class II, in accordance with EN IEC 60950-1 up to 3000 m above sea level; IP40 as per EN IEC 60529

Balance	
Power supply	only via Sartorius AC adaptor module YEPS01-15VOW
Input voltage	12.0 - 15.0 V DC
Power consumption	2.0 W (typically) 4.5 W (typically), only for 125D-1×, 65-1× and 35-1×

Ambient Conditions	
The specifications apply wh place:	en the following ambient conditions are in
Environment	for indoor use only
Ambient temperature*	+10°C to +30°C
Operational capacity	guaranteed between +5°C and +45°C
Storage and shipping	-10°C to +60°C
Elevation	up to 3,000 m above sea level
Relative humidity**	15% to 80% for temperatures up to 31°C; non-condensing, decreasing linearly to 50% relative humidity at 40°C and 20% at 50°C
Safety of electrical equipment	in accordance with EN 61010-1 IEC 61010-1. Safety requirements for electrical equipment for mea surement, control, and laboratory use – Part 1: General requirements
Electromagnetic compatibility	in accordance with EN 61326-1 IEC 61326-1. Electrical equipment for measurement, control, and laboratory use - EMC requirements - Part 1: General requirements
Defined immunity to interference	Suitable for use in industrial areas
Interference emission	Class B (suitable for use in residential areas and areas that are connected to a low voltage network that also supplies residential buildings). The device can therefore be used in both areas.

Balances verified for use in legal metrology comply with the requirements of Council Directive 2009 | 23 | EC, EN 45501:1992, and OIML R76:2006.

^{*} For balances verified for use in legal metrology in accordance with EU requirements, refer to the information on the balance.

^{**}For balances verified for use in legal metrology in accordance with EU requirements, the legal regulations apply.

Standard Equipment	
Levelling	Glass level indicator with air bubble for centering
Calibration	Internal calibration isoCAL, External calibration
Selectable weight units ¹⁾	Gram, kilogram, carat, pound, ounce, troy ounce, Hong Kong tael, Singapore tael, Taiwan tael, grain, pennyweights, milligram, parts per pound, China tael, mommes, Austrian carat, tola, baht, mesghal and Newton
Interface	mini USB Automatic recognition of Sartorius printer models YDP30 or YDP40 PC-direct data transfer to Microsoft® Windows programs Programmable interval for data output Data transfer protocols SBI, xBPI, table format, text format
Display	Touch screen with Sartorius graphical user interface
Standard built-in applications	Weighing, Density, Percentage, Check- weighing, Peak Hold, Counting, Unstable Conditions Animal weighing

Standard Equipment	
Special built-in lab applications	Mixing, Components, Statistics, Conversion
Languages	English, French, German, Hungarian, Italian, Polish, Portuguese, Russian, Spanish, Turkish, Chinese, Japanese, Korean
Protection	 Chemical resistant finish of the top housing Glass parts of the draft shield are coated to reduce electrostatic influences In-use cover Dust cover for balances with draft shield
Password protection	Supervisor lock for protection against unintentional changes
Anti-theft lock	Kensington lock and lockdown capability for cable or chain

¹⁾ Limited for verified models



Models with internal adjustment feature, without approval

Model		125D-1x 1)	65-1x 1)	35-1x 1)	224-1x 1)	124-1x 1)	64-1x 1)
Readability Scale interval (d)	mg	0.01 0.1	0.01	0.01	0.1	0.1	0.1
Maximum capacity (Max)	9	60 120	60	30	220	120	60
Weighing system		EMC	EMC	EMC	EMC	EMC	EMC
Repeatability							
At 5% load, typical value	± mg	0.02 0.07	0.02	0.02	0.08	0.08	0.08
At approx. maximum load, typical value	± mg	0.03 0.07	0.03	0.03	0.1	0.1	0.1
Linearity deviation							
Limits	± mg	0.1 0.1	0.1	0.1	0.2	0.2	0.2
Typical value	± mg	0.06	0.06	0.06	0.06	0.06	0.06
Sensitivity drift between + 10°C and + 30°C	± ppm/K	1	1	1	1.5	1.5	1.5
Tare maximum capacity (subtractive)		< 100% of ma	aximum capac	ity			
isoCAL:							
Temperature change	K	1.5	1.5	1.5	1.5	1.5	1.5
Time interval	h	4	4	4	4	4	4
For models with approval:							
Accuracy class		-	-	-	-	-	-
Type ²⁾		-	-	-	-	-	-
Verification scale interval (e)	mg	-	-	-	-	-	-
Minimum load (Min)	mg	-	-	-	-	-	-
'Minimum initial weighing according to USP	(United Stat	es Pharmacope	eia), Chap. 41"				
Optimum minimum initial weighing	g	0.0082	0.0082	0.0082	0.082	0.082	0.082
Typical minimum initial weighing	g	0.04	0.04	0.04	0.16	0.16	0.16
Typical measurement time	S	≤ 6.0 2.0	≤ 6.0	≤ 6.0	≤ 2.0	≤ 2.0	≤ 2.0
Typical stabilization time	S	≤ 4.0 1.5	≤ 4.0	≤ 4.0	≤ 1.5	≤ 1.5	≤ 1.5
Recommended calibration weight							
External calibrated test weight	g	100	50	20	200	100	50
Accuracy class in accordance with OIML R111-1		E2	E2	E2	E2	E2	E2
Weighing pan size	mm	Ø 80	Ø 80	Ø 80	Ø 90	Ø 90	Ø 90
Weighing chamber height*	mm	218	218	218	209	209	209
Net weight, approx.	kg	8.80	8.80	8.80	5.70	5.70	5.70
Gross weight, approx.	kg	10.90	10.90	10.90	7.40	7.40	7.40
IP protection class		IP43	IP43	IP43			

^{*} upper edge of the weighing pan to the lower edge of the upper draft shield panel

¹⁾ Country-specific marking in model, x =

x = S: Standard balances without country-specific additions

x = SAR: Standard balances with country-specific additions for Argentina

x = SJP: Standard balances with country-specific additions for Japan

x = SKR: Standard balances with country-specific additions for South Korea

Model		613-1x 1)	513-1x ¹⁾	313-1x 1)	213-1x 1)	6102-1x 1)	5102-1x 1)
Readability Scale interval (d)	mg	1	1	1	1	10	10
Maximum capacity (Max)	g	610	510	310	210	6,100	5,100
Weighing system		EMC	EMC	EMC	EMC	EMC	EMC
Repeatability							
At 5% load, typical value	± mg	0.5	0.5	0.5	0.5	5	5
At approx. maximum load, typical value	± mg	1	1	1	1	10	10
Linearity deviation							
Limits	± mg	2	2	2	2	20	20
Typical value	± mg	0.6	0.6	0.6	0.6	6	6
Sensitivity drift between + 10°C and + 30°C	± ppm/K	2	2	2	2	2	2
Tare maximum capacity (subtractive)		<100% of m	naximum capac	ity			
soCAL:							
Temperature change	K	2	2	2	2	2	2
Time interval	h	6	6	6	6	6	6
For models with approval:							
Accuracy class		_	-	-	-	-	-
Type ²⁾		-	-	-	-	-	-
Verification scale interval (e)	mg	_	-	-	-	-	-
Minimum load (Min)	mg	_	-	-	-	-	-
Minimum initial weighing according to USP	United State	es Pharmaco	peia), Chap. 41′	,			
Optimum minimum initial weighing	g	0.82	0.82	0.82	0.82	8.2	8.2
Typical minimum initial weighing	g	1	1	1	1	10	10
Typical measurement time	S	≤ 1.5	≤1.5	≤ 1.5	≤ 1.5	≤1.0	≤ 1.0
Typical stabilization time	S	≤ 1.0	≤ 1.0	≤ 1.0	≤ 1.0	≤ 0.9	≤ 0.9
Recommended calibration weight							
External calibrated test weight	g	500	500	200	200	5,000	5,000
Accuracy class in accordance with OIML R111-1		F1	F1	F1	F1	F1	F1
Weighing pan size	mm	Ø 120	Ø 120	Ø 120	Ø 120	Ø 180	Ø 180
Weighing chamber height*	mm	209	209	209	209	_	_
Net weight, approx.	kg	5.70	5.70	5.70	5.70	5.90	5.90

Models with internal adjustment feature, without approval

Model		3102-1x 1)	2102-1x 1)	1102-1x 1)	612-1x 1)	412-1x 1)	6101-1x 1)
Readability Scale interval (d)	mg	10	10	10	10	10	100
Maximum capacity (Max)	g	3,100	2,100	1,100	610	410	6,100
Weighing system		EMC	Strain gauge	Strain gauge	Strain gauge	Strain gauge	Strain gauge
Repeatability							
At 5% load, typical value	± mg	5	5	5	5	5	50
At approx. maximum load, typical value	± mg	10	10	10	10	10	100
inearity deviation							
Limits	± mg	20	20	20	20	20	300
Typical value	± mg	6	6	6	6	6	100
Sensitivity drift between + 10°C and + 30°C	± ppm/K	2	3.5	3.5	3.5	3.5	7
「are maximum capacity (subtractive)		< 100% of m	naximum capacity	/			
soCAL:							
Temperature change	K	2	2	2	2	2	2
Time interval	h	6	6	6	6	6	6
For models with approval:							
Accuracy class		-	-	-	-	-	-
Type ²⁾		-	-	-	-	-	-
Verification scale interval (e)	mg	-	-	-	-	-	-
Minimum load (Min)	mg	-	-	-	-	-	-
Minimum initial weighing according to USP	(United State	es Pharmacop	peia), Chap. 41"				
Optimum minimum initial weighing	g	8.2	8.2	8.2	8.2	8.2	82
Typical minimum initial weighing	g	10	10	10	10	10	100
Typical measurement time	S	≤ 1.0	≤ 1.0	≤1.0	≤1.0	≤1.0	≤ 1.0
Typical stabilization time	S	≤ 0.9	≤ 0.9	≤ 0.9	≤ 0.9	≤ 0.9	≤ 0.9
Recommended calibration weight							
External calibrated test weight	g	2,000	2,000	1,000	500	200	5,000
Accuracy class in accordance with OIML R111-1		F1	F1	F1	F2	F2	F2
Weighing pan size	mm	Ø 180	Ø 180	Ø 180	Ø 180	Ø 180	Ø 180
Weighing chamber height*	mm	_	-	-	_	_	_
Net weight, approx.	kg	5.90	5.30	5.30	5.30	5.30	5.90
		6.70	6.10	6.10	6.10	6.10	6.70

^{*} upper edge of the weighing pan to the lower edge of the upper draft shield panel

¹⁾ Country-specific marking in model, x =

x = S: Standard balances without country-specific additions

x = SAR: Standard balances with country-specific additions for Argentina

x = SJP: Standard balances with country-specific additions for Japan

x = SKR: Standard balances with country-specific additions for South Korea

Model		5101-1x 1)	2101-1x 1)	6100-1x 1)	5100-1x 1)
Readability Scale interval (d)	mg	100	100	1,000	1,000
Maximum capacity (Max)	g	5,100	2,100	6,100	5,100
Weighing system		Strain gauge	Strain gauge	Strain gauge	Strain gauge
Repeatability					
At 5% load, typical value	± mg	50	50	500	500
At approx. maximum load, typical value	± mg	100	100	1,000	1,000
Linearity deviation					
Limits	± mg	300	300	1,000	1,000
Typical value	± mg	100	100	600	600
Sensitivity drift between + 10°C and + 30°C	± ppm/K	7	7	7	7
Tare maximum capacity (subtractive)		< 100% of maxi	imum capacity		
isoCAL:					
Temperature change	K	2	2	2	2
Time interval	h	6	6	6	6
For models with approval:					
Accuracy class		-	-	-	-
Type ²⁾		-	-	-	-
Verification scale interval (e)	mg	_	=	-	-
Minimum load (Min)	mg	_	=	-	-
"Minimum initial weighing according to USP (United State	es Pharmacopeia	a), Chap. 41"		
Optimum minimum initial weighing	g	82	82	820	820
Typical minimum initial weighing	g	100	100	1,000	1,000
Typical measurement time	S	≤1.0	≤ 1.0	≤1.0	≤1.0
Typical stabilization time	S	≤ 0.9	≤ 0.9	≤ 0.9	≤ 0.9
Recommended calibration weight					
External calibrated test weight	g	5,000	2,000	5,000	5,000
Accuracy class in accordance with OIML R111-1		F2	F2	F2	F2
Weighing pan size	mm	Ø 180	Ø 180	Ø 180	Ø 180
Weighing chamber height*	mm	-	-	_	-
Net weight, approx.	kg	5.90	5.90	5.90	5.90
Gross weight, approx.	kg	6.70	6.70	6.70	6.70

Models with internal adjustment feature, with approval

Model		125D-1x 1)	65-1x 1)	35-1x 1)	224-1x 1)	124-1x 1)	64-1x1)
Readability Scale interval (d)	mg	0.01 0.1	0.01	0.01	0.1	0.1	0.1
Maximum capacity (Max)	g	60 120	60	30	220	120	60
Weighing system		EMC	EMC	EMC	EMC	EMC	EMC
Repeatability							
At 5% load, typical value	± mg	0.02 0.07	0.02	0.02	0.08	0.08	0.08
At approx. maximum load, typical value	± mg	0.03 0.07	0.03	0.03	0.1	0.1	0.1
Linearity deviation							
Limits	± mg	0.1 0.1	0.1	0.1	0.2	0.2	0.2
Typical value	± mg	0.06	0.06	0.06	0.06	0.06	0.06
Sensitivity drift between + 10°C and + 30°C	± ppm/K	1	1	1	1.5	1.5	1.5
Tare maximum capacity (subtractive)		< 100% of ma	aximum capac	ity			
isoCAL:							
Temperature change	K	1.5	1.5	1.5	1.5	1.5	1.5
Time interval	h	4	4	4	4	4	4
For models with approval:							
Accuracy class		1	I	1	1	1	I
Type ²⁾		SQP-F	SQP-F	SQP-F	SQP-A	SQP-A	SQP-A
Verification scale interval (e)	mg	1	1	1	1	1	1
Minimum load (Min)	mg	1	1	1	10	10	10
Minimum initial weighing according to USP	(United Stat	es Pharmacope	eia), Chap. 41"				
Optimum minimum initial weighing	g	0.0082	0.0082	0.0082	0.082	0.082	0.082
Typical minimum initial weighing	g	0.04	0.04	0.04	0.16	0.16	0.16
Typical measurement time	S	≤ 6.0 2.0	≤ 6.0	≤ 6.0	≤ 2.0	≤ 2.0	≤ 2.0
Typical stabilization time	S	≤ 4.0 1.5	≤ 4.0	≤ 4.0	≤ 1.5	≤ 1.5	≤ 1.5
Recommended calibration weight							
External calibrated test weight	g	100	50	20	200	100	50
Accuracy class in accordance with OIML R111-1		E2	E2	E2	E2	E2	E2
Weighing pan size	mm	Ø 80	Ø 80	Ø 80	Ø 90	Ø 90	Ø 90
Weighing chamber height*	mm	218	218	218	209	209	209
Net weight, approx.	kg	8.80	8.80	8.80	5.70	5.70	5.70
Gross weight, approx.	kg	10.90	10.90	10.90	7.40	7.40	7.40

^{*} upper edge of the weighing pan to the lower edge of the upper draft shield panel

 $^{^{1)}}$ Country-specific marking in model, x =

x = CN: Balances with approval for China

x = CCH: Conformity-assessed balances with EU type examination certificate only for Switzerland

x = CEU: Conformity-assessed balances with EU type examination certificate without country-specific additions

x = CFR: Conformity-assessed balances with EU type examination certificate only for France

x = CIT: Conformity-assessed balances with EU type examination certificate only for Italy

Model		613-1x 1)	513-1x 1)	313-1x 1)	213-1x 1)	6102-1x 1)	5102-1x 1
Readability Scale interval (d)	mg	1	1	1	1	10	10
Maximum capacity (Max)	g	610	510	310	210	6,100	5,100
Weighing system		EMC	EMC	EMC	EMC	EMC	EMC
Repeatability							
At 5% load, typical value	± mg	0.5	0.5	0.5	0.5	5	5
At approx. maximum load, typical value	± mg	1	1	1	1	10	10
Linearity deviation							
Limits	± mg	2	2	2	2	20	20
Typical value	± mg	0.6	0.6	0.6	0.6	6	6
Sensitivity drift between + 10°C and + 30°C	± ppm/K	2	2	2	2	2	2
Tare maximum capacity (subtractive)		< 100% of r	naximum capad	city			
isoCAL:							
Temperature change	K	2	2	2	2	2	2
Time interval	h	6	6	6	6	6	6
For models with approval:							
Accuracy class		II	II	II	II	II	II
Type ²⁾		SQP-B	SQP-B	SQP-B	SQP-B	SQP-C	SQP-C
Verification scale interval (e)	mg	10	10	10	10	100	100
Minimum load (Min)	mg	20	20	20	20	500	500
"Minimum initial weighing according to USP	(United State	es Pharmaco	peia), Chap. 41′	,			
Optimum minimum initial weighing	g	0.82	0.82	0.82	0.82	8.2	8.2
Typical minimum initial weighing	g	1	1	1	1	10	10
Typical measurement time	S	≤ 1.5	≤ 1.5	≤ 1.5	≤ 1.5	≤ 1.0	≤ 1.0
Typical stabilization time	S	≤ 1.0	≤ 1.0	≤ 1.0	≤ 1.0	≤ 0.9	≤ 0.9
Recommended calibration weight							
External calibrated test weight	g	500	500	200	200	5,000	5,000
Accuracy class in accordance with OIML R111-1		F1	F1	F1	F1	F1	F1
Weighing pan size	mm	Ø 120	Ø 120	Ø 120	Ø 120	Ø 180	Ø 180
Weighing chamber height*	mm	209	209	209	209	-	-
Net weight, approx.	kg	5.70	5.70	5.70	5.70	5.90	5.90

x = OBR: Balances with approval for Brazil

x = OIN: Balances with approval for India

x = OJP: Balances with approval for Japan

x = ORU: Balances with approval for Russ

 $^{^{2)}}$ All models with x = CN: type "SQP"

Models with internal adjustment feature, with approval

Model		3102-1x 1)	2102-1x 1)	1102-1x 1)	612-1x 1)	6101-1x 1)	5101-1x 1)
Readability Scale interval (d)	mg	10	10	10	10	100	100
Maximum capacity (Max)	g	3,100	2,100	1,100	610	6,100	5,100
Weighing system		EMC	EMC	EMC	EMC	Strain gauge	Strain gauge
Repeatability							
At 5% load, typical value	± mg	5	5	5	5	50	50
At approx. maximum load, typical value	± mg	10	10	10	10	100	100
Linearity deviation							
Limits	± mg	20	20	20	20	300	300
Typical value	± mg	6	6	6	6	100	100
Sensitivity drift between + 10°C and + 30°C	± ppm/K	2	2	2	2	7	7
Tare maximum capacity (subtractive)		< 100% of m	naximum capac	ity			
isoCAL:							
Temperature change	K	2	2	2	2	2	2
Time interval	h	6	6	6	6	6	6
For models with approval:							
Accuracy class		II	II	II	II	II	II
Type ²⁾		SQP-C	SQP-D	SQP-D	SQP-D	SQP-E	SQP-E
Verification scale interval (e)	mg	100	100	100	100	1,000	1,000
Minimum load (Min)	mg	500	500	500	500	5,000	5,000
"Minimum initial weighing according to USP	(United Stat	es Pharmacop	eia), Chap. 41"				
Optimum minimum initial weighing	g	8.2	8.2	8.2	8.2	82	82
Typical minimum initial weighing	g	10	10	10	10	100	100
Typical measurement time	S	≤ 1.0	≤ 1.0	≤ 1.0	≤ 1.0	≤ 1.0	≤ 1.0
Typical stabilization time	S	≤ 0.9	≤ 0.9	≤ 0.9	≤ 0.9	≤ 0.9	≤ 0.9
Recommended calibration weight							
External calibrated test weight	g	2,000	2,000	1,000	500	5,000	5,000
Accuracy class in accordance with OIML R111-1		F1	F1	F1	F2	F2	F2
Weighing pan size	mm	Ø 180	Ø 180	Ø 180	Ø 180	Ø 180	Ø 180
Weighing chamber height*	mm	_	-	_	_	_	_
Net weight, approx.	kg	5.90	5.90	5.90	5.90	5.90	5.90
Gross weight, approx.	kg	6.70	6.70	6.70	6.70	6.70	6.70
IP protection class							

^{*} upper edge of the weighing pan to the lower edge of the upper draft shield panel

¹⁾ Country-specific marking in model, x =

x = CN: Balances with approval for China

x = CCH: Conformity-assessed balances with EU type examination certificate only for Switzerland

x = CEU: Conformity-assessed balances with EU type examination certificate without country-specific additions

x = CFR: Conformity-assessed balances with EU type examination certificate only for France

x = CIT: Conformity-assessed balances with EU type examination certificate only for Italy

Model		6100-1x 1)	5100-1x 1)
Readability Scale interval (d)	mg	1,000	1,000
Maximum capacity (Max)	g	6,100	5,100
Weighing system		Strain gauge	Strain gauge
Repeatability			
At 5% load, typical value	± mg	500	500
At approx. maximum load, typical value	± mg	1,000	1,000
Linearity deviation			
Limits	± mg	1,000	1,000
Typical value	± mg	600	600
Sensitivity drift between + 10°C and + 30°C	± ppm/K	7	7
Tare maximum capacity (subtractive)		< 100% of maximum capacity	
isoCAL:			
Temperature change	K	2	2
Time interval	h	6	6
For models with approval:			
Accuracy class		II	II
Type ²⁾		SQP-E	SQP-E
Verification scale interval (e)	mg	1,000	1,000
Minimum load (Min)	mg	50,000	50,000
"Minimum initial weighing according to USP	(United State	es Pharmacopeia), Chap. 41"
Optimum minimum initial weighing	g	820	820
Typical minimum initial weighing	g	1,000	1,000
Typical measurement time	S	≤ 1.0	≤ 1.0
Typical stabilization time	S	≤ 0.9	≤ 0.9
Recommended calibration weight			
External calibrated test weight	g	5,000	5,000
Accuracy class in accordance with OIML R111-1		F2	F2
Weighing pan size	mm	Ø 180	Ø 180
Weighing chamber height*	mm	-	-
Weighing chamber height			
Net weight, approx.	kg	5.90	5.90

x = OBR: Balances with approval for Brazil x = OIN: Balances with approval for India

x = OJP: Balances with approval for Japan

x = ORU: Balances with approval for Russ

 $^{^{2)}}$ All models with x = CN: type "SQP"

Optional Accessories

Premium GLP Laboratory Printer	YDP30
 Printer paper for GLP laboratory printer Endless labels for GLP laboratory printer 	69Y03285 69Y03286
Standard Laboratory Printer	YDP40
Printer paper for standard laboratory printer	69YO3287
Data communication cable, USB USB A	YCC04-D09
Data communication cable, mini USB RS232, 9-pin	YCC03-D09
Data communication cable, mini USB RS232, 25-pin	YCC03-D25
General	
	VDD117
Battery Pack for Standard Lab Balances	YRB11Z
Draft shield for balances with a readability of 10 mg	YDS01SQP
Round glass draft shield for balances with a readability of 1 mg	YDS02SQP
In-use cover for balances with a readability of 0.01 mg	6960SE05
In-use cover for balances with a readability of 0.1 mg 1 mg	6960SE01
In-use cover for balances with a readability of 10 mg	6960SE02
Dust cover for balances with a readability of 0.1 mg 1 mg	6960SE03
Dust cover for balances with a readability of 0.01 mg	6960SE04
Weighing Pans (for balances design 1)	
Weighing pan, 80 mm, slotted	YSP01SQP
Weighing pan, 90 mm; includes conversion kit	YWP01SQP
Filter weighing pan, 130 mm	YFW01SQP
Density Determination	
Density kit for balances with a readability of 0.01 mg	VF4601
Density kit for balances with a readability of 0.1 mg 1 mg	YDK03
Density kit for balances with a readability of 10 mg	YDK04

Calibration Weights	
Calibration for lab balance model 125D; 65; 64 Proof Line knob weight 50 g, OIML class E2, with DAkkS certificate	YCW452-AC-02
Calibration for lab balance model 224 • Proof Line knob weight 200 g, OIML class E2, with DAkkS certificate	YCW522-AC-02
Calibration for lab balance model 124 Proof Line knob weight 100 g, OIML class E2, with DAkkS certificate	YCW512-AC-02
Calibration for lab balance model 35 Proof Line knob weight 20 g, OIML class E2, with DAkkS certificate	YCW422-AC-02
Calibration for lab balance model 613; 513 Proof Line knob weight 500 g, OIML class F1, with DAkkS certificate	YCW553-AC-02
Calibration for lab balance model 313; 213 Proof Line knob weight 200 g, OIML class F1, with DAkkS certificate	YCW523-AC-02
Calibration for lab balance model 6102; 5102 Proof Line knob weight 5 kg, OIML class F1, with DAkkS certificate	YCW653-AC-02
Calibration for lab balance model 3102; 2102 Proof Line knob weight 2 kg, OIML class F1, with DAkkS certificate	YCW623-AC-02
Calibration for lab balance model 1102 Proof Line knob weight 1 kg, OIML class F1, with DAkkS certificate	YCW613-AC-02
Calibration for lab balance model 612 Proof Line knob weight 500 g, OIML class F2, with DAkkS certificate	YCW554-AC-02
Calibration for lab balance model 412 • Proof Line knob weight 200 g, OIML class F2, with DAkkS certificate	YCW524-AC-02
Calibration for lab balance model 6101; 5101; 6100; 5100 Proof Line knob weight 5 kg, OIML class F2, with DAkkS certificate	YCW654-AC-02
Calibration for lab balance model 2101 Proof Line knob weight 2 kg, OIML class F2, with DAkkS certificate	YCW624-AC-02

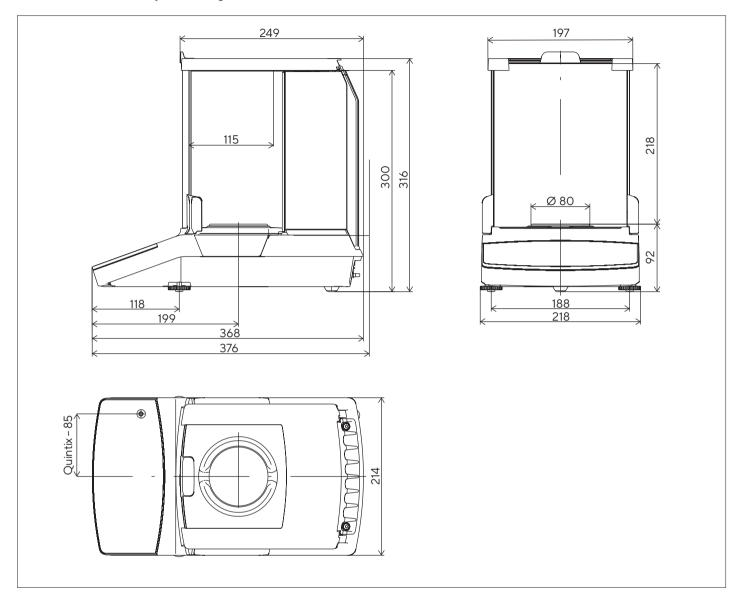




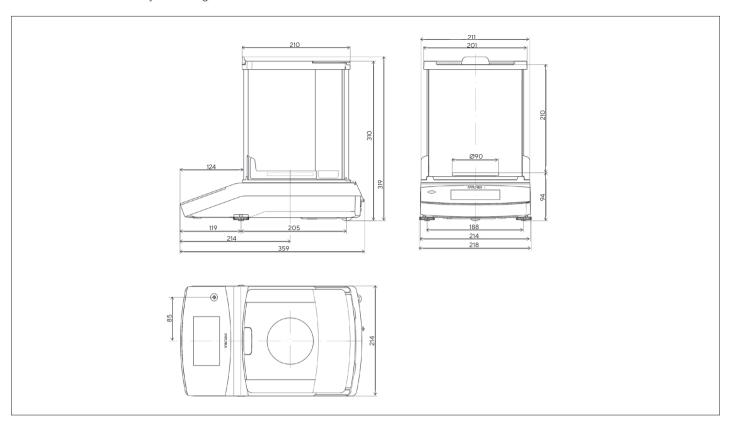
Calibration Weights

Technical Drawings

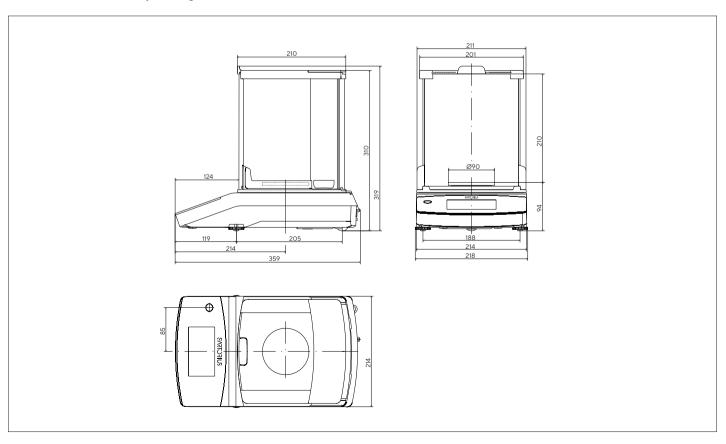
Models with a readability of 0.01 mg, in mm

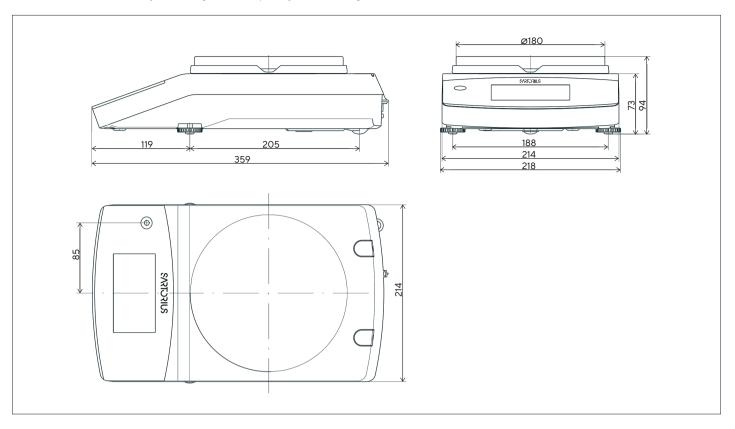


Models with a readability of 0.1 mg, in mm

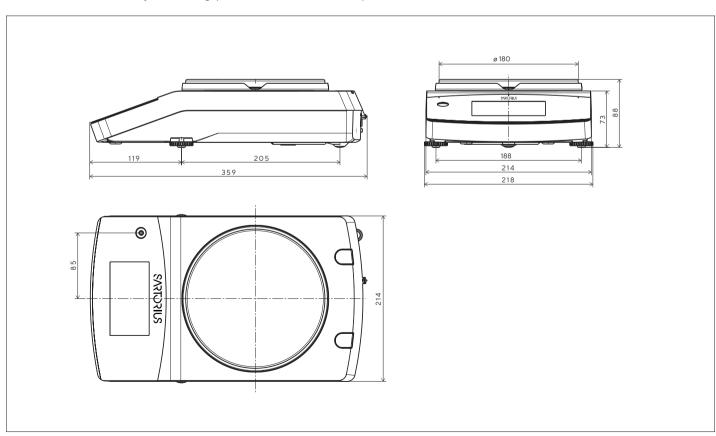


Models with a readability of 1 mg, in mm





Models with a readability of \geq 10 mg (exclude 3102, 5102, 6102), in mm



Germany

Sartorius Lab Instruments GmbH & Co. KG Otto-Brenner-Straße 20 37079 Göttingen Phone +49 551 308 0

★ For further information, visit

www.sartorius.com

USA

Sartorius Corporation 565 Johnson Avenue Bohemia, NY 11716 Phone +1 631 254 4249 Toll-free +1 800 635 2906